

## Vital Statistics of Immigrants in 2017

## In 2017, the marriages of immigrants totaled 21,917 cases, which increased by 1.0% (208 cases) from 2016.

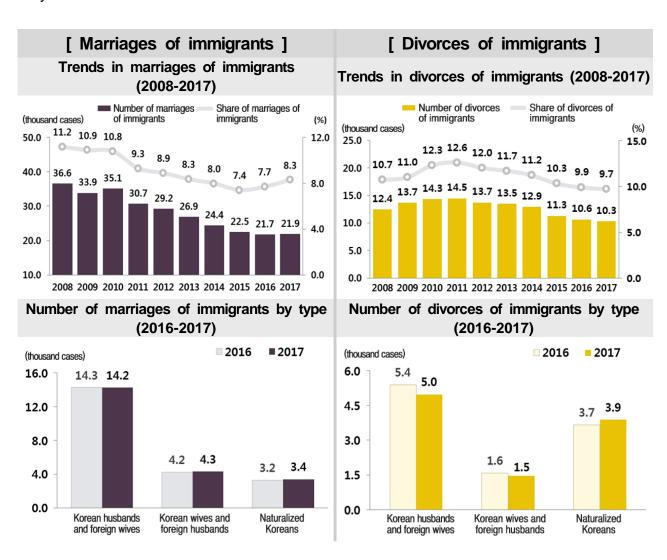
- The marriages of immigrants occupied 8.3% of the total marriages in 2017, increasing by 0.6%p from 2016.
- The marriages of 'Korean husbands and foreign wives' occupied the largest share (65.0%) of the total marriages of immigrants. This figure was followed by 'Korean wives and foreign husbands' (19.6%) and 'naturalized Koreans' (15.4%).
  - Compared to 2016, the marriages of 'Korean husbands and foreign wives' dropped by 0.1%. In the meantime, the marriages of 'naturalized Koreans' increased by 4.0%.
- As for marriages of foreign or naturalized wives by nationality, Vietnam occupied the largest share at 27.7%, which was followed by China (25.0%) and Thailand (4.7%).
  - Compared to 2016, the share of marriages of Vietnamese wives and Chinese wives fell by 0.2%p and 1.9%p. Whereas, the share of marriages of Thai wives grew by 1.4%p.
- As for marriages of immigrants by age gap, older husbands of 10 years or more occupied the largest share at 39.5%.

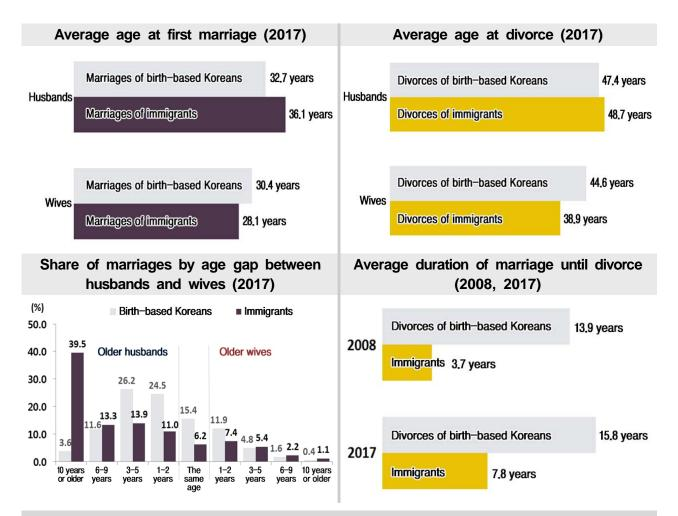
## In 2017, the divorces of immigrants totaled 10,307 cases, down 3.0% (324 cases) from 2016.

- The divorces of immigrants occupied 9.7% of the total divorces in 2017, dropping by 0.2%p from 2016.
- The divorces of 'Korean husbands and foreign wives' occupied the largest share (48.2%) of the total divorces of immigrants. This figure was followed by 'naturalized Koreans' (37.6%) and 'Korean wives and foreign husbands' (14.2%).
  - Compared to 2016, the divorces of 'Korean wives and foreign husbands' decreased by 7.8%. Compared to 2016, the divorces of 'Korean husbands and foreign wives' decreased by 7.7%.
- As for divorces of foreign or naturalized wives by nationality, China occupied the largest share at 41.8%, which was followed by Vietnam (26.0%) and the Philippines (3.8%).
  - Compared to 2016, the share of divorces of Chinese wives fell by 2.7%p, while that of divorces of Vietnamese wives grew by 2.7%p.
- As for divorces of immigrants, the average duration of marriage recorded 7.8 years in 2017, increasing by 4.1 years compared to 2008.

## In 2017, the live births of immigrants totaled 18,440 persons, down 5.1% (991 persons) from 2016.

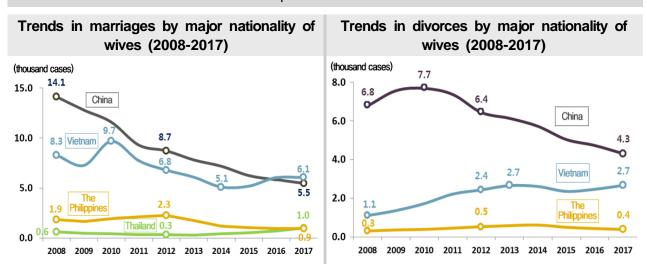
- The live births of immigrants occupied 5.2% of the total live births in 2017, up 0.4%p from 2016.
- The live births of 'Korean fathers and foreign mothers' occupied the largest share at 63.6% of the total live births of immigrants. This figure was followed by 'naturalized Koreans' (21.0%) and 'Korean mothers and foreign fathers' (15.5%).
  - Compared to 2016, the live births of 'Korean fathers and foreign mothers', 'Korean mothers and foreign fathers' and 'naturalized parents' declined by 5.9%, 6.2% and 1.7%, respectively.
- As for live births of foreign mothers by nationality, Vietnam occupied the highest share at 34.7%, which was followed by China (22.0%) and the Philippines (7.3%).
- The average age of immigrant mothers at birth marked 30.2 years in 2017, rising by 2.5 years from 2008.

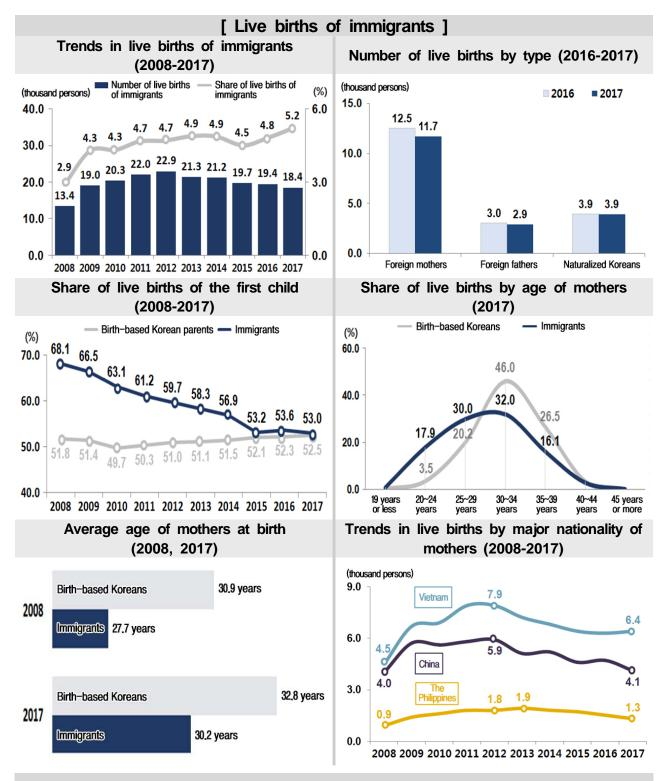




\* Marriages (or divorces) of birth-based Koreans: Couples of husbands and wives who are both Koreans on the basis of birth

Foreign wives: Marriages (or divorces) of birth-based Korean husbands and foreign wives Foreign husbands: Marriages (or divorces) of birth-based Korean wives and foreign husbands Naturalized Koreans: Couples of husbands and wives who are both naturalized, couples of Korean husbands and naturalized wives or couples of naturalized husbands and Korean wives





\* Birth-based Koreans: Couples of Korean fathers and Korean mothers on the basis of birth Foreign mothers: Live births of Korean fathers on the basis of birth and foreign mothers Foreign fathers: Live births of Korean mothers on the basis of birth and foreign fathers Naturalized Koreans: Couples of fathers and mothers who are both naturalized, couples of Korean fathers and naturalized mothers or couples of Korean mothers and naturalized fathers